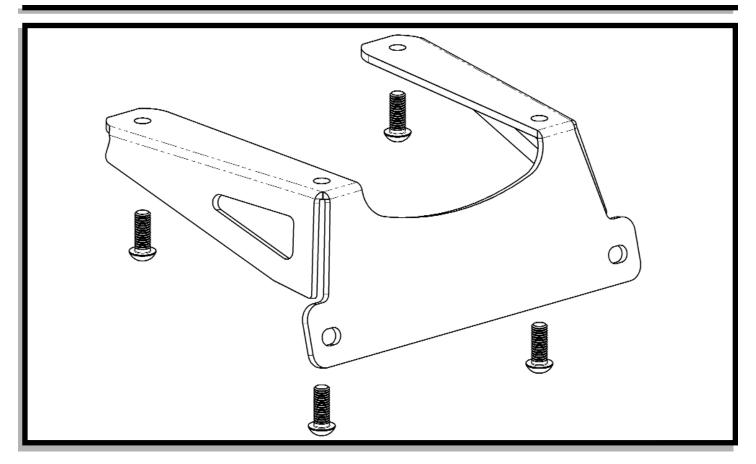


SUPERSPORT FENDER KIT

SUZUKI GSX-R600 / GSX-R750 2006-



### PARTS INCLUDED

- 1 Supersport Fender
- 4 M6-1.0x16mm Socket Button Head Bolts

## TOOLS REQUIRED

Ratchet 10mm Socket 12mm Socket 14mm Socket 4mm Allen Socket


#### 46-4006-03


## SUPERSPORT FENDER KIT


#### SUZUKI GSX-R600 / GSX-R750 2006-


## INSTALLATION INSTRUCTIONS


- 1) Remove the rider & passenger seat. Remove the tool kit and any other equipment you may have in the trunk area.
- 2) Remove the indicated bolts and push pins from the tail section of the motorcycle. See Figure #1,2,3.
- **3)** Disconnect the passenger seat release cable inside the trunk area. See Figure #4.
- **4)** Carefully spread and remove the tail section from the subframe of the motorcycle. Disconnect the turn signal wire plugs.
- 5) Disconnect the license plate light plug on the right side of the subframe and feed the wire through the hole in the rear fender. See Figure #5.
- 6) Remove the four bolts securing the original rear fender/license plate mount to the subframe. Remove the rear fender.
- 7) Mount the new Supersport Fender bracket to the subframe using the four supplied M6-1.0x16mm button head bolts. Tighten bolts to 9.5 lb-ft.
- 8) Carefully spread the tail section and place it back over the subframe. Reconnect the turn signal wire plugs.
- 9) Using the original hardware and push pin fasteners, secure the tail section to the subframe. Reconnect the passenger seat release cable.
- **10)**Reinstall the rider seat and passenger seat (or rear cowl).
- **11)** Turn on the motorcycle and make sure the turn signals are working properly.
- **12)** Mount your license plate to the Supersport Fender.













# **Terms & Conditions**

**<u>Returns:</u>** All requests for product returns must be made within 30 days from date of purchase. The return has to have a Return Material Authorization (RMA) number from Jardine and must include a copy of the original purchase invoice. Customer pays for the return freight and Jardine will exchange product or process a credit to your account. All returns must be in the original packaging to be eligible for any credit or exchange. Any return sent C.O.D. will not be accepted. Special order sales are final and may not be returned.

#### All warranty claims must be made through your point of purchase.

Limited Warranty: Jardine's warranty extends to the original purchaser only and a copy of the sales receipt must be provided. Keep your receipts. Jardine products are warranted against defective materials and workmanship for a period of 1 year from date of original customer purchase and to the original customer only. Proof or purchase is required. Any non-defective, unopened, unused, not installed item may be returned within seven working days of receipt and will be subject to a 15% restocking / repackaging fee. Bluing and / or discoloration of chrome exhaust systems / products are not covered. Contact the Jardine Customer Service Department directly at 216-265-8400 to obtain a Return Material Authorization (RMA) number prior to return of product. Authorized product will be repaired or returned at Jardine's discretion. Jardine is not responsible for any other expenses, including labor for removal of defective parts incurred by the customer under the terms of this warranty. Nor shall Jardine be responsible for any damages whether consequential, special, contingent or otherwise, or expenses or injury arising from the use of Jardine products. A detailed copy of Sale Terms, Conditions and Warranty information is available at request.

Jardine and Jardine Performance Products are registered trademarks of SuperTrapp Industries, Inc. and may not be used without consent from SuperTrapp Industries, Inc. SuperTrapp Industries, Inc. retains all marketing rights to its products and trademarks.

Jardine Performance Products is manufactured by SuperTrapp Industries, Inc. in Cleveland, OH. Our exhausts, highway bars, backrests, fender kits & accessories for V-Twin, Metric, Sport & Dirt applications are made in the U.S.A. Jardine has been manufacturing performance products since 1959.

E: Jardine@SuperTrapp.com

www.JardineProducts.com

TECH: (216) 265-8400