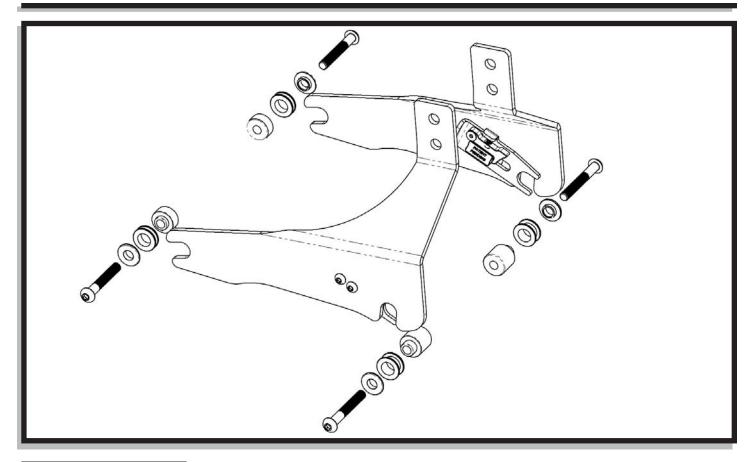


QUICK DETACH BRACKET KIT

YAMAHA RAIDER 2008-09



# PARTS INCLUDED

| Ref. | Part Number     | Part Number Description                         |   |  |
|------|-----------------|---|---|--|
| 1)   | 00-100-01366    | Quick Detach Bracket Assembly, Right            | 1 |  |
| 2)   | 00-100-01367    | Quick Detach Bracket Assembly, Left             | 1 |  |
| 3)   | 03-19-41547     | Outer Mounting Boss (Front) 8mm I.D.            | 4 |  |
| 4)   | 03-19-45057     | Inner Mounting Boss, Front (Short Spacer)       | 2 |  |
| 5)   | 03-19-45058     | Inner Mounting Boss, Rear (Tall Spacer)         | 2 |  |
| 6)   | 06-22-41647     | Front Mounting Sleeve, Thin                     | 2 |  |
| 7)   | 06-22-41646     | Rear Mounting Sleeve, Wide                      | 2 |  |
| 8)   | 01-510812560-SS | Socket Button Head Cap Screw, M8-1.25x60mm, S/S | 2 |  |
| 9)   | 01-510812555-SS | Socket Button Head Cap Screw, M8-1.25x55mm, S/S | 2 |  |

| Ref. | Description        | Ref. | Description      | 4     |
|------|--------------------|------|------------------|-------|
| 1)   | 3/8" Drive Ratchet | 3)   | 6mm Allen Socket | 50    |
| 2)   | 5mm Allen Socket   | 4)   | Torque Wrench    | 0 8 - |

## 34-2010-01

#### QUICK DETACH BRACKET KIT

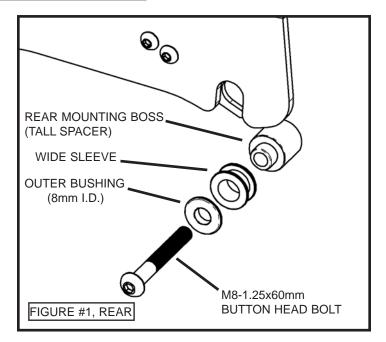
YAMAHA RAIDER 2008-09

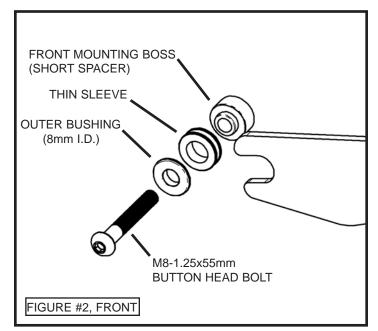
# INSTALLATION INSTRUCTIONS

- 1) Remove the two fender strut mounting bolts from the left side of the rear fender.
- 2) Install the front and rear mounting hardware as shown. See Figure #1 & 2.
  - **NOTE:** The mounting bosses will be set against the fender strut cover.
- 3) Tighten bolts to factory torque specifcations.
- 4) Repeat steps #1-3 for the right side mounting hardware.

## OPERATION

- 1) Slide the front "forks" on the brackets into the thin plastic mounts on the motorcycle.
- Lift up on the slider bracket lever and slide the bracket in order to expose the rear mounting slot. See Figure #3
- 3) Lower the brackets down onto the rear thick plastic mounts and push the slider brackets over the mount until the lever locks into place.






34-2010-01

# QUICK DETACH BRACKET KIT

## YAMAHA RAIDER 2008-09





# **Terms & Conditions**

**<u>Returns:</u>** All requests for product returns must be made within 30 days from date of purchase. The return has to have a Return Material Authorization (RMA) number from Jardine and must include a copy of the original purchase invoice. Customer pays for the return freight and Jardine will exchange product or process a credit to your account. All returns must be in the original packaging to be eligible for any credit or exchange. Any return sent C.O.D. will not be accepted. Special order sales are final and may not be returned.

### All warranty claims must be made through your point of purchase.

Limited Warranty: Jardine's warranty extends to the original purchaser only and a copy of the sales receipt must be provided. Keep your receipts. Jardine products are warranted against defective materials and workmanship for a period of 1 year from date of original customer purchase and to the original customer only. Proof or purchase is required. Any non-defective, unopened, unused, not installed item may be returned within seven working days of receipt and will be subject to a 15% restocking / repackaging fee. Bluing and / or discoloration of chrome exhaust systems / products are not covered. Contact the Jardine Customer Service Department directly at 216-265-8400 to obtain a Return Material Authorization (RMA) number prior to return of product. Authorized product will be repaired or returned at Jardine's discretion. Jardine is not responsible for any other expenses, including labor for removal of defective parts incurred by the customer under the terms of this warranty. Nor shall Jardine be responsible for any damages whether consequential, special, contingent or otherwise, or expenses or injury arising from the use of Jardine products. A detailed copy of Sale Terms, Conditions and Warranty information is available at request.

Jardine and Jardine Performance Products are registered trademarks of SuperTrapp Industries, Inc. and may not be used without consent from SuperTrapp Industries, Inc. SuperTrapp Industries, Inc. retains all marketing rights to its products and trademarks.

Jardine Performance Products is manufactured by SuperTrapp Industries, Inc. in Cleveland, OH. Our exhausts, highway bars, backrests, fender kits & accessories for V-Twin, Metric, Sport & Dirt applications are made in the U.S.A. Jardine has been manufacturing performance products since 1959.

E: Jardine@SuperTrapp.com

www.JardineProducts.com

TECH: (216) 265-8400